

Technical Data

April 2018

| Engine | Alternator | Generator | Model |
|----------------------|------------------------|----------------|------------------|
| Perkins 1106A-70TAG3 | Leroy-Somer LSA 46.3S2 | FB180-P / Open | FC180-P / Silent |

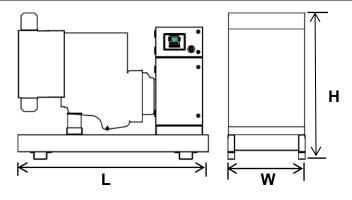
| 50 Hz/1500rpm 3-Pha | 3-Phase | Power Factor | Emissions | | | |
|---------------------|-----------|--------------------|-----------|--|--|--|
| 30 112/13001piii | J-i ilase | Factor Cos Φ = 0.8 | N/A | | | |

| DATINGS | Prime F | ower | Standby | y Power | Rated Current | Fuel Consumption @100% Load | | |
|-------------|---------|------|---------|---------|---------------|--------------------------------|--|--|
| RATINGS | (PR | P) | (ES | SP) | Amps | | | |
| Voltage (V) | kWe | kVA | kWe | kVA | (A) | L/h | | |
| 380/220 | 144 | 180 | 160 200 | | 273.5 | 41.6 | | |
| 400/230 | 144 | 180 | 200 259 | | 259.8 | 41.6 | | |
| 415/240 | 144 | 180 | 160 | 200 | 250.4 | 41.6 | | |



Key Features:

- High efficient water cooled diesel engine.
- Single bearing with brushless alternators (Class H, with AVR).
- Radiator with pressure cap and drain point.
- Fully guarded engine-driven fan.
- Fully welded steel skid base with lifting holes and fork lift legs.
- Integral fuel tank with filler cap and gauge (≤650kVA).
- Heavy duty rubber anti-vibration mountings.
- 12V or 24V maintenance free starter battery and connecting cables.
- Separate engine-driven battery charging alternator.
- Spin on oil and fuel filters and dry type air filter element.
- Industrial silencer (15dBA reduction) supplied loose.
- Auto start control system with LCD show.
- Battery charger provided.
- Main line 3P circuit breaker.
- Rigorous factory test wiring with IEC standard.
- Operation & Maintenance manual & Wiring diagrams.
- Wide range of optional extra features available.



| Overall Dimensions & | Weights - Open Set | |
|----------------------|--------------------|--|
| Length (L)-mm: | 2400 | |
| Width (W)-mm: | 900 | |
| Height (H)-mm: | 1600 | |
| Dry Weight-kg: | 1300 | |

Ratings: All three phase generator sets are rated at 0.8 power factor. All single-phase generator sets are rated at 0.8 or 1.0 power factor. Prime Power: Available continuously at variable load in lieu of commercially purchased power for an unlimited number of hours per year accordance with ISO8528-1, and an overload of 10% permitted for one hour in every twelve hours of operation in accordance with ISO 3046-1. Standby Power: Emergency Standby Power in variable load applications in accordance with ISO8528-1 in the event of a utility power failure. No overload available for this service as relevant alternators are peak continuous rated at 27 °C.

TIDE Power reserves the right to change the design or specifications without notice and without any obligation or liability.

Engine Perkins 1106A-70TAG3

| | | Units | Prime | Standby | | | |
|------------------------------------------------------------------------------|----------------------------------------------|----------------|----------------------|---------------|--|--|--|
| | Frequency | Hz | 50 1500 | | | | |
| | Engine Speed | r/min | | | | | |
| | Cylinders / Type | | 6 cyl /In-line / | 4-stroke | | | |
| | Aspiration | | Turbocharged and air | charge cooled | | | |
| Conorol | Governor Type | | Mechnical Go | overnor | | | |
| | Bore / Stroke | mm | 105/13 | 5 | | | |
| 1 chomianoc | Displacement | Litres | 7.01 | | | | |
| | Compression Ratio | | 16:1 | | | | |
| | Engine Power (Net) | kWm | 158 | 185 | | | |
| | Combustion Air Flow | m³/min | 13.1 | 13.87 | | | |
| | Brake Mean Effective Pressure | kPa | 1856.9 | 2056.6 | | | |
| | Fuel Consumption at 110% Prime Power | Litres/hour | 44.6 | | | | |
| | Fuel Consumption at 100% Prime Power | Litres/hour | 41.6 | | | | |
| Fuel System | Fuel Consumption at 75% Prime Power | Litres/hour | 31.8 | | | | |
| General Performance Fuel System Exhaust System Oil System Cooling System | Fuel Consumption at 50% Prime Power | Litres/hour | 20.1 | | | | |
| | Standard Fuel Tank Capacity | Hours / Litres | 8 / 330 |) | | | |
| | Maximum Air Intake Restriction | | | | | | |
| Air System | - Clean Filter | kPa | 2 | | | | |
| All System | - Dirty Filter | kPa | 3 | | | | |
| | Air Filter Type | | Paper Eler | ment | | | |
| | Exhaust Gas Flow | m³/min | 31.55 | 33.85 | | | |
| Exhaust | Exhaust Gas Temperature | °C | 538 | | | | |
| System | Maximum Back Pressure | kPa | 6 | | | | |
| | Exhaust Outlet Size | mm | 72 | | | | |
| | Maximum Total System Oil Capacity | Litres | 16.5 | | | | |
| Oil System | Minimum Oil Capacity in Sump | Litres | 12.4 | | | | |
| On Oystern | Maximum Oil Capacity in Sump | Litres | 14.9 | | | | |
| | Maximum Continuous Oil Temperature (In Rail) | °C | 125 | | | | |
| | Total System Capacity | Litres | 21 | | | | |
| | - Engine Only | Litres | 9.5 | | | | |
| System | Thermostat Operation Range | °C | 82-93 | | | | |
| | Maximum Top Tank Temperature | °C | 110 | | | | |
| Floatrio | Electrical System Voltage | V | 12 | | | | |
| Cooling System Electric System | Battery | | Maintenanc | e-free | | | |
| Cycloni | Connecting Cables | | Auailab | | | | |
| Energy | Power to Coolant and Lubricating Oil | kW | 74.2 | 76.4 | | | |
| Energy Balance | Energy to Exhaust | kW | 128.1 | 140.3 | | | |
| Dalarioe | Energy to Radiation | kW | 11.4 | 12.4 | | | |

Alternator 50Hz/1500R.P.M

| | | Units | | | | |
|--------------|----------------------------|--------|-------------------------|--|--|--|
| | Manufacture / Brand | | Leroy-Somer | | | |
| | Model | | LSA 46.3S2 | | | |
| | Coupling / No. of Bearings | | Direct / Single Bearing | | | |
| | Phase / Poles | | 3-Phase / 4-Pole | | | |
| | Power Factor | | Cos Φ = 0.8 | | | |
| General Data | AVR Regulation | | Yes | | | |
| General Data | Voltage Regulation | | ± 0,5 % | | | |
| | Insulation Class | | Н | | | |
| | Drip Proof | | IP23 | | | |
| | Excitation | | Shunt | | | |
| | Altitude | m | ≤1000 | | | |
| | Overspeed | min -1 | 2250 | | | |

| Controller Model / ComAp Controller Photos | Nano Plus | AMF20 IntellLite* AMF 20 ConAp | AMF25 | IG-NT | |
|-----------------------------------------------|------------------|---------------------------------|-------------------------|----------------|--|
| Controller Photos | hital Namo" many | InteliLite" AMF 20 ConAp | | 100 | |
| | | Intellibre were so | Intellitie 300 30 Corps | InteliGen" | |
| Standard Supply | × | • | 0 | 0 | |
| Viewable Parameters | | | | | |
| Phase Voltage | X | 3 | 3 | 3 | |
| Current | Instrumentation | • | • | • | |
| requency | • | • | • | • | |
| Active Power | X | • | • | • | |
| Reactive Power | × | • | • | • | |
| Apparent Power | × | • | • | • | |
| Power Factor | × | • | • | • | |
| Electric Energy Metering | × | • | • | • | |
| Generator Protection | | | | | |
| Abnormal Voltage | • | • | • | • | |
| Over-current Warning | × | • | • | • | |
| Over current Protection | • | • | • | • | |
| Over Frequency Protection | • | • | • | | |
| Short Circuit Protection | MCCB / ● | MCCB / ● | MCCB / ● | MCCB / ● | |
| Engine Figure | | | | | |
| Dil Pressure | • | • | • | • | |
| | | | - | | |
| Vater Temperature | • | • | • | • | |
| Fuel Meter / Fuel Sensor | ●/○ | ●/○ | ●/○ | ●/○ | |
| Speed | • | • | • | • | |
| Battery Voltage | • | • | • | • | |
| Elapsed Time | • | • | • | • | |
| Engine Protection | | | | | |
| ow Oil Pressure Warning | X | • | • | • | |
| ow Oil Pressure Protection | • | • | • | • | |
| ligh Temperature Warning | X | • | • | • | |
| ligh Temperature Protection | • | • | • | • | |
| Overspeed Warning | × | • | • | • | |
| Overspeed Protection | X | • | • | • | |
| Alternator Charger | • | • | • | • | |
| Functions | | | | | |
| Remote Start | • | • | • | • | |
| MF (Auto Main Failure) | • | • | • | • | |
| Programmable Intput | • | • | • | • | |
| Programmable Output | • | • | • | • | |
| Expand Module | × | 0 | 0 | 0 | |
| · | X | 0 | 0 | ●/ RS232 / 485 | |
| Communication Function | | | | RS232 / 485 | |
| Communication Function Communication Port | USB | () | () | | |
| Communication Port | USB | O X | 0 | • | |
| Communication Port | • | X | • | • | |
| Communication Port CAN Service Indicate | • × | × | • | • | |
| | • | X | • | • | |

Remark:

Standard Supply

O Available as Optional

× Not Available

Enclosure / Canopy

"Ensure a quieter life with our sound attenuation system." Features:

Extremely Rugged & Highly Corrosion Resistant Construction

- Body made from 2.0mm sheet steel components with powder coating
- 6-8 hours built-in fuel tank integrated into the skid-mount base
- Excellent design and craftmanship
- Compact structure and longer service life
- Residential silcencer to made sure the sound level.
- Zinc alloy with black powder coated locks and hinges and proven to withstand corrosive conditions.

Easy Commissioning and Maintenance

- Separate & Standing control room at end side, easy reachable electrical power connections board.
- Side doors allowing 180° opening rotation .
- Radiator fill access through cover in canopy roof.
- Lube oil drain and radiator drain.
- Manual lube oil pump provided.

Security and Safety

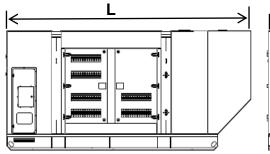
- Earth leakage protection.
- 40-50mm non-inflammable sponge inside.
- Control panel viewing window in a lockable access door.
- Emergency stop button mounted on canopy exterior.
- Fuel fill and battery can only be reached via lockable access doors.
- Exhaust silencing system enclosed for operator safety
- Efficient management of cooling air to avoid high water temperature, reliable operation under harshest conditions.

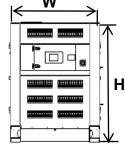
Transportability

- Lifting points on top to move genset easily.
- Fork lift legs provided and easy to loose to fix the genset.









| Overall Dimensions & Weight & Noice | | | | | | | | | | | |
|-----------------------------------------------|------|-------------|-------|--------|--|--|--|--|--|--|--|
| Dimensions Weight Noice Level Base Tank @100% | | | | | | | | | | | |
| (L x W x H) mm | kg | dB(A) at 7m | Hours | Litres | | | | | | | |
| 3400x1120x1650 | 2450 | 65-78 | 12 | 560 | | | | | | | |

Tide Power offers not only a changeover switch but also an integrated mains detection and switch system for your 24 Hour Power Protection. The system enables automatic start-up and operation of the generating set in the event of a mains power failure, overvoltage or loss of a mains automatic re-transfer once it come back.

System Advantages

- Automatically transfer and re-transfer load from main power to gen-power without operator intervention.operation (Both automatic and manual).
- ATS Controller (AMF function), seamless integration with AMF25
- Available from 32 4000A, better protection for 4 pole switch.
- Available in standard, bypass isolation and service-entrance configurations.
- Configurable in open, closed and programmed transition operating modes.
- Designed to interface seamlessly with TIDE POWER generators and switchgear.
- Drip proof IP42 enclosure.
- Easy installation: wall-mounted & floor standing
- Comes fully loaded with the technology to do the job.

50/60 Hz, 32-4000 Amps

| Rated Current | Amps | 32 | 63 | 80 | 100 | 125 | 160 | 200 | 250 | 300 | 315 | 400 | 630 | 800 | 1000 | 1250 | 1600 | 2000 | 2500 | 3200 | 4000A |
|------------------|---------|----|----|----|-----|-----|-----|-----|-----|-----|-----|-----|-----|-----|------|------|------|------|------|------|-------|
| | Chinese | × | Α | × | Α | × | В | × | С | × | × | С | С | D | D | D | D | Е | E | E | × |
| Breaker Type | ABB | В | В | × | В | В | В | В | В | × | С | С | D | D | D | D | D | Е | E | × | × |
| | Socomec | × | В | В | В | В | В | × | В | × | × | С | D | D | D | D | E | E | E | E | Е |

Dimensions: mm

A: 400×200×500

Genset:

B: 500×300×650

C: 600×400×1200

D: 800×600×1400

E: 1000×800×1600

Optionals (All depends)

Materials & Miscellaneous

- Ÿ Marine class painting and other special painting
- Ÿ Standard accoustic enclosure genset
- Ÿ Extended warranty
- Ÿ Extended factory test
- Ÿ Additional sensors
- Ÿ Off road trailer type
- Ÿ Standard ATS
- Ÿ Mounted fire extinguisher
- Ÿ Additional vibration isolation
- Ÿ Wooden case packaging
- Ÿ Tide Power tool kit
- Ÿ Additional operation manual
- Ÿ Nylon canvas wrapped packaging
- Ifon shelf for double stack shipping
- Ÿ Water jacket heater
- Additional CE features selection.

Custom-Made solutions

Genset:

Materials & Miscellaneous

- Øn road trailer (EU) type
- Ÿ Rental type genset
- Ÿ Mining type genset
- Ÿ Marine type genset
- Ÿ High temp. Radiator for silenttype genset
- Ÿ EPA series gensets



Optionals (All depends)

Custom-Made solutions

Diesel Engine/ Baseframe Mounted Accessories:

Diesel Engine/ Baseframe Mounted Accessories:

Cooling System

Cooling System

Ÿ Engine heat guards

- Ÿ Anti-erosion radiator for silent type genset
- Ÿ Low coolant level alarm & shutdown (Depends on engine series)
- Ÿ Remote radiator with heat exchanger
- Ÿ High temp. & Anti-erosion radiator upgrade for open type genset
- Ÿ Remote cooling tower with heat exchanger

Ÿ 50% antifreeze @-36°C

Filters

Ÿ Extra air filters for time-maintenance

- Mounted heavy duty air filter

Filters

Exhaust

Ÿ Residential silencer for open type genset

Ÿ Mounted heavy duty air filter

- Double heavy duty air filters

Fuel & Oil

Ÿ Stainless steel silencer and kits

Ÿ Extra fuel filters for time-maintenance Ÿ Extra oil filters for time-maintenance

- Bulk base fuel tank

- Heat protection guard

- Bunded base fuel tank

Fuel & Oil

Exhaust

Ÿ Water - fuel separator

Ÿ Separated / External fuel tank

- Ÿ 3 way fuel valve
- Ÿ Manual bypass valve
- Ÿ Lub oil make up tank
- Yub oil drain pump
- Ÿ Fuel level sensor
- Ÿ Fuel cooler
- Ÿ Automatic remote fuel supply with fuel level switch
 - & low fuel level alarmshutdown.
- Coolant heater 220/240V
- Ÿ Lub-oil heater for severe cold weather

Starting & Charging

Ÿ None

Starting & Charging

Ÿ Bulk starting battery -17°C below

- Ÿ Battery removal switch
- Ÿ Battery heater

Control System & Power Termination:

Control System & Power Termination:

Control System & Breakers

Ÿ Different functional modules with

Control System & Breakers

- Tide Easycon refer to other table
- Ÿ Mounted audible and visable Ilighting
- Ÿ Control panel cover (80kva or below)
- Ÿ Motorized circuit breaker 3 Poles
- Ÿ Motorized circuit breaker 4 Poles
- Ÿ ACB 3 Poles
- Ÿ MCCB 4 poles
- Ÿ Different breaker brands, like ABB etc
- Ÿ Leakage protection switch

- Various standard sockets mounted outside the enclosure

Optionals (All depends)

Custom-Made solutions

Brushless Alternator:

Brushless Alternator:

Ÿ 12 Lead stator (change voltage depends)

- Knterchangeable S.A.E flanges and drive discs
- Ÿ Convenient filters on air inlets and outlets
- Ÿ Coastal type [] Alternator painting color P.M.G or auxiliary
- Ÿ AREP for Leroy-Somer only
- Ÿ Shunt trip
- Ÿ Exterior potentiometer
- Ÿ Auxiliary contacts and double bearing
- Änti-condensation heater
- Ÿ Stator thermal protection
- Ÿ Quadrature droop kits

Enclosure & Canopy:

Weather protective & Sound proof

- Super silent enclosure
- Ÿ Weather proof enclosure
- Flat sponge sound absorber enclosure
- Forous sheet with rockwool sound absorber enclosure

- Ÿemperature rise class F Marine type alternator NP upgrade MV

Enclosure & Canopy:

Weather protective & Sound proof

Ÿ R series

- ISO 20ft containerized
- Ÿ ISO 40ft containerized
- Stainless steel locks and hinges

Please refer to Tide Power sales department for full details of the above options.

Warranty

Tide Power distributor, dealer, or authorized representative performs startup within 6 months of the date of shipment from the factory, warranty coverage will begin on the startup date (Register the startup date to Tide with in 6 month is essential and can be enforced). This warranty does not apply to malfunctions caused by damages, unreasonable use, misuse, repair or service by unauthorized persons, or normal wear and tear.

Warranty Coverage

Generators used to commercial utility source: One (1) year or 1000 hours (whichever occurs first) from date of shipment from the factory or registered startup date.