

Technical Data

May 2018

Engine	Alternator	Generator Model				
Cummins QSX15-G4	Leroy-Somer LSA 47.2 S4	FB400-Q / Open	TCN400C/Silent			

50Hz/1500R.P.M	2 Phase	Power Factor	Emissions
30HZ/ 130UK.P.IVI	3-Phase	Factor Cos Φ = 0.8	Stage Ⅱ/ Tier 2

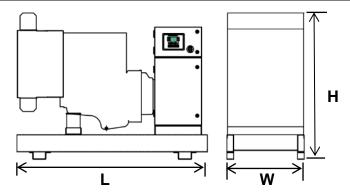
RATINGS	Prime F	ower	Standby	y Power	Rated Current	Fuel Consumption @100% Load		
	(PR	P)	(ES	SP)	Amps			
Voltage (V)	kWe	kVA	kWe	kVA	(A)	L/h		
380/220	320	400	360 450		607.8	85.7		
400/230	320	400	360	450	577.4	85.7		
415/240	320	400	360	450	556.5	85.7		



Photo For Reference Only

Key Features:

- High efficient water cooled diesel engine.
- Single bearing with brushless alternators (Class H, with AVR).
- Radiator with pressure cap and drain point.
- Fully guarded engine-driven fan.
- Fully welded steel skid base with lifting holes and fork lift legs.
- Integral fuel tank with filler cap and gauge (≤650kVA).
- Heavy duty rubber anti-vibration mountings.
- 12V or 24V maintenance free starter battery and connecting cables.
- Separate engine-driven battery charging alternator.
- Spin on oil and fuel filters and dry type air filter element.
- Industrial silencer (15dBA reduction) supplied loose.
- Auto start control system with LCD show.
- Battery charger provided.
- Main line 3P circuit breaker.
- Rigorous factory test wiring with IEC standard.
- Operation & Maintenance manual & Wiring diagrams.
- Wide range of optional extra features available.



Overall Dimensions	& Weights - Open Se	t
Length (L)-mm:	3350	
Width (W)-mm:	1370	
Height (H)-mm:	2050	
Dry Weight-kg:	3850	

Ratings: All three phase generator sets are rated at 0.8 power factor. All single-phase generator sets are rated at 0.8 or 1.0 power factor. Prime Power: Available continuously at variable load in lieu of commercially purchased power for an unlimited number of hours per year accordance with ISO8528-1, and an overload of 10% permitted for one hour in every twelve hours of operation in accordance with ISO 3046-1. Standby Power: Emergency Standby Power in variable load applications in accordance with ISO8528-1 in the event of a utility power failure. No overload available for this service as relevant alternators are peak continuous rated at 27 °C. TIDE Power reserves the right to change the design or specifications without notice and without any obligation or liability.

Engine			Cui	mmins QSX15-G4				
		Units	Prime	Standby				
	Frequency	Hz	50					
	Engine Speed	r/min	1500					
	Cylinders / Type		6 cyl / In line / 4-	stroke				
General Performance	Aspiration		Turbocharged and Char	ge Air Cooled				
	Governor Type		ECM					
	Bore / Stroke	mm	137/169					
	Displacement	Litres	15					
	Compression Ratio		17.0:1					
	Piston Speed	m/s	8.4					
	Brake Mean Effective Pressure	kPa	1960	2180				
	Engine Power	kWm	366	407				
	Fuel Consumption at 110% Prime Power	Litres/hour	94.1					
	Fuel Consumption at 100% Prime Power	Litres/hour	85.7					
Fuel System	Fuel Consumption at 75% Prime Power	Litres/hour	67					
	Fuel Consumption at 50% Prime Power	Litres/hour	45.7					
	Fuel Consumption at 25% Prime Power	Litres/hour	26.6					
	Standard Fuel Tank Capacity	Hours / Litres	8 / 700					
	Maximum Intake Air Restriction							
Air Cuatam	- With Clean Filter Element	kPa	3.7					
Air System	- With Dirty Filter Element	kPa	6.2					
	Intake Air Flow	Litres/sec.	475	500				
	Maximum Back Pressure at Standby Power	kPa	10.1					
Exhaust	Exhaust Outlet Size	mm	N/A					
System	Exhaust Gas Flow	Litres/sec.	1150	1240				
	Exhaust Gas Temperature	°C	466	488				
	Total System Capacity (With Combo Filters)	Litres	91					
Oil System	Oil Pan Capacity - Low	Litres	72					
Oil System	Oil Pan Capacity - High	Litres	83					
	Maximum Oil Temperature	°C	121					
Caaling	Coolant Capacity - Engine Only	Litres	24					
Cooling System	Standard Thermostat (Modulating) Range	°C	82-93					
Gystern	Maximum Allowable Top Tank Temperature	°C	100	104				
Electric	Electrical System Voltage	V	24					
System	Battery		Maintenance-free					
Oystem	Connecting Cables		Auailable					
Encres	Radiated Heat to Ambient	kW	35	44				
Energy Balance	Heat Rejection to Jacket Coolant	kW	106	125				
Dalarioe	Heat Rejection to Exhaust	kW	266	299				

Alternator	50Hz/1500R.P.M
------------	----------------

		Units					
	Manufacture / Brand		Leroy-Somer				
	Model		LSA 47.2 S4				
	Coupling / No. of Bearings		Direct / Single Bearing				
	Phase / Poles		3-Phase / 4-Pole				
	Power Factor		Cos Φ = 0.8				
General Data	AVR Regulation		Yes				
General Data	Voltage Regulation		± 0,5 %				
	Insulation Class		Н				
	Drip Proof		IP23				
	Excitation		Shunt				
	Altitude	m	≤1000				
	Overspeed	min ⁻¹	2250				

Tide Power Easycon Function Summa	ry					
Controller Model / ComAp	EC 2.0 / Nano Plus	EC 3.0 / AMF20	EC 4.0 / AMF25	EC 5.0 / IG-NT		
Controller Photos	IntelManor mana. i. i. i.	Intellitie of the Control of the Con	Intellitie 100 31 Control of the con	InteliGen"		
Standard Supply	×	×	•	0		
Viewable Parameters						
Phase Voltage	×	3	3	3		
Current	Instrumentation	•	•	•		
Frequency	•	•	•	•		
Active Power	×	•	•	•		
Reactive Power	×	•	•	•		
Apparent Power	×	•	•	•		
Power Factor			•			
	X		•	•		
Electric Energy Metering	X	•	•			
Generator Protection						
Abnormal Voltage	•	•	•	•		
Over-current Warning	×	•	•	•		
Over current Protection	•	•	•	•		
Over Frequency Protection	•	•	•	•		
Short Circuit Protection	MCCB / ●	MCCB / ●	MCCB / ●	MCCB / ●		
Engine Figure						
Oil Pressure	•	•	•	•		
Water Temperature	•	•	•	•		
Fuel Meter / Fuel Sensor	●/○	●/○	●/○	●/○		
Speed	•	•	•	•		
Battery Voltage	•	•	•	•		
Elapsed Time	•	•	•	•		
Engine Protection						
Low Oil Pressure Warning	×	•	•	•		
Low Oil Pressure Protection	•	•	•	•		
High Temperature Warning	×	•	•	•		
High Temperature Protection	•	•	•	•		
Overspeed Warning	×	•	•	•		
Overspeed Protection	×	•	•	•		
Alternator Charger	•	•	•	•		
Functions						
Remote Start	•	•	•	•		
AMF (Auto Main Failure)	•	•	•	•		
Programmable Intput	•	•	•	•		
Programmable Output	•	•	•	•		
Expand Module	×	0	0	0		
Communication Function	X	0	0	●/ RS232 / 485		
Communication Port	USB	0	0	RS232 / 485		
CAN	•	×	•	•		
Service Indicate	×	×	•	•		
Fault History	•	•	•	•		
Gen-Gen Synchronising	×	×	×	•		
Gen-Mains Synchronising	X	×	X			
Och-Mains Synchionising	X	^	^			

Remark:

Standard Supply

O Available as Optional

x Not Available

"Ensure a quieter life with our sound attenuation system."

Features:

Extremely Rugged & Highly Corrosion Resistant Construction

- Body made from 2.0mm sheet steel components with powder coating
- 8-12 hours built-in fuel tank integrated into the skid-mount base
- Excellent design and craftmanship
- Compact structure and longer service life
- Residential silcencer to made sure the sound level.
- Zinc alloy with black powder coated locks and hinges and proven to withstand corrosive conditions.

Easy Commissioning and Maintenance

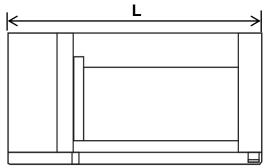
- Separate & Standing control room at end side, easy reachable electrical power connections, board.
- Side doors allowing 180° opening rotation .
- Radiator fill access through cover in canopy roof.
- Lube oil drain and radiator drain.
- Manual lube oil pump provided.

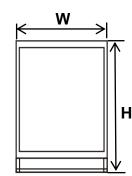
Security and Safety

- Earth leakage protection.
- 40-50mm non-inflammable sponge inside.
- Control panel viewing window in a lockable access door.
- Emergency stop button mounted on canopy exterior.
- Fuel fill and battery can only be reached via lockable access doors.
- Exhaust silencing system enclosed for operator safety
- Efficient management of cooling air to avoid high water temperature, reliable operation under harshest conditions.

Transportability

- Lifting points on top to move genset easily.
- Fork lift legs provided and easy to loose to fix the genset.





Overall Dimensions & Weight & Noice									
Dimensions	Weight	Noice Level	Base Tank @100% Load						
(LxWxH)mm	kg	dB(A) at 7m	Hours	Litres					
4800x1600x2250	5800	≤78	8	700					



Tide Power offers not only a changeover switch but also an integrated mains detection and switch system for your 24 Hour Power Protection. The system enables automatic start-up and operation of the generating set in the event of a mains power failure, overvoltage or loss of a mains automatic re-transfer once it come back.

System Advantages

- Automatically transfer and re-transfer load from main power to gen-power without operator intervention.operation (Both automatic and manual).
- ATS Controller (AMF function), seamless integration with AMF25
- Available from 32 4000A, better protection for 4 pole switch.
- Available in standard, bypass isolation and service-entrance configurations.
- Configurable in open, closed and programmed transition operating modes.
- Designed to interface seamlessly with TIDE POWER generators and switchgear.
- Drip proof IP42 enclosure.
- Easy installation: wall-mounted & floor standing
- Comes fully loaded with the technology to do the job.

50/60 Hz, 32-4000 Amps

Rated Current	Amps	32	63	80	100	125	160	200	250	300	315	400	630	800	1000	1250	1600	2000	2500	3200	4000A
	Chinese	×	Α	×	Α	×	В	×	С	×	×	С	С	D	D	D	D	Е	E	E	×
Breaker Type	ABB	В	В	×	В	В	В	В	В	×	С	С	D	D	D	D	D	E	E	×	×
	Socomec	×	В	В	В	В	В	×	В	×	×	С	D	D	D	D	Е	E	Е	Е	Е

Dimensions: mm

A: 400×200×500

Genset:

B: 500×300×650

C: 600×400×1200

D: 800×600×1400

E: 1000×800×1600

Optionals (All depends)

Materials & Miscellaneous

- Ÿ Marine class painting and other special painting
- Ÿ Standard accoustic enclosure genset
- Ÿ Extended warranty
- Ÿ Extended factory test
- Ÿ Additional sensors
- Ÿ Off road trailer type
- Ÿ Standard ATS
- Ÿ Mounted fire extinguisher
- Ÿ Additional vibration isolation
- Ÿ Wooden case packaging
- Ÿ Tide Power tool kit
- Ÿ Additional operation manual
- Ÿ Nylon canvas wrapped packaging
- Iron shelf for double stack shipping
- Ÿ Water jacket heater
- Additional CE features selection.

Custom-Made solutions

Genset:

Materials & Miscellaneous

- Ön road trailer (EU) type
- Ÿ Rental type genset
- Ÿ Mining type genset
- Ÿ Marine type genset
- Ÿ High temp. Radiator for silenttype genset
- Ÿ EPA series gensets

Optionals (All depends)

Custom-Made solutions

Diesel Engine/ Baseframe Mounted Accessories:

Cooling System

- Ÿ Engine heat guards
- Ÿ Low coolant level alarm & shutdown (Depends on engine series)
- Ÿ High temp. & Anti-erosion radiator upgrade for open type genset
- Ÿ 50% antifreeze @-36°C

Filters

- Ÿ Extra air filters for time-maintenance
- Double heavy duty air filters
- Ÿ Extra fuel filters for time-maintenance
- Ÿ Extra oil filters for time-maintenance

Exhaust

- Ÿ Residential silencer for open type genset
- Ÿ Stainless steel silencer and kits
- Heat protection guard

Fuel & Oil

- Ÿ Separated / External fuel tank
- Ÿ Water fuel separator
- Ÿ 3 way fuel valve
- Ÿ Manual bypass valve
- Ÿ Lub oil make up tank
- Yub oil drain pump
- Ÿ Fuel level sensor
- Ÿ Fuel cooler
- Ÿ Automatic remote fuel supply with fuel level switch
 - & low fuel level alarmshutdown.
- Coolant heater 220/240V
- Ÿ Lub-oil heater for severe cold weather

Starting & Charging

- Ÿ Bulk starting battery -17°C below
- Ÿ Battery removal switch
- Ÿ Battery heater

Control System & Power Termination:

Control System & Breakers

- Ÿ Different functional modules with
- Tide Easycon refer to other table
- Ÿ Mounted audible and visable Ilighting
- Ÿ Control panel cover (80kva or below)
- Ÿ Motorized circuit breaker 3 Poles
- Ÿ Motorized circuit breaker 4 Poles
- Ÿ ACB 3 Poles
- Ÿ MCCB 4 poles
- Ÿ Different breaker brands, like ABB etc
- Ÿ Leakage protection switch

Diesel Engine/ Baseframe Mounted Accessories:

Cooling System

- Ÿ Anti-erosion radiator for silent type genset
- Ÿ Remote radiator with heat exchanger
- Ÿ Remote cooling tower with heat exchanger

Filters

- Mounted heavy duty air filter

Exhaust

Ÿ Mounted heavy duty air filter

Fuel & Oil

- Bulk base fuel tank
- Bunded base fuel tank

Starting & Charging

Ÿ None

Control System & Power Termination:

Control System & Breakers

- Ÿarious standard sockets mounted outside the enclosure

Optionals (All depends)

Custom-Made solutions

Brushless Alternator:

Brushless Alternator:

Ÿ 12 Lead stator (change voltage depends)

- Miterchangeable S.A.E flanges and drive discs
- Ÿ Convenient filters on air inlets and outlets
- Ÿ Coastal type [] Alternator painting color Ÿ.M.G or auxiliary
- Ÿ AREP for Leroy-Somer only
- Ÿ Shunt trip
- Ÿ Exterior potentiometer
- Ÿ Auxiliary contacts and double bearing
- Änti-condensation heater
- Ÿ Stator thermal protection
- Ÿ Quadrature droop kits

Enclosure & Canopy:

Weather protective & Sound proof

- Ÿ Weather proof enclosure
- Flat sponge sound absorber enclosure
- Forous sheet with rockwool sound absorber enclosure

- Ÿemperature rise class F Marine type alternator NP upgrade MV

Enclosure & Canopy:

Weather protective & Sound proof

ŸR series

- ISO 20ft containerized
- Ÿ ISO 40ft containerized
- Stainless steel locks and hinges

Please refer to Tide Power sales department for full details of the above options.

Warranty

Tide Power distributor, dealer, or authorized representative performs startup within 6 months of the date of shipment from the factory, warranty coverage will begin on the startup date (Register the startup date to Tide with in 6 month is essential and can be enforced). This warranty does not apply to malfunctions caused by damages, unreasonable use, misuse, repair or service by unauthorized persons, or normal wear and tear.

Warranty Coverage

Generators used to commercial utility source: One (1) year or 1000 hours (whichever occurs first) from date of shipment from the factory or registered startup date.