

Technical Data

April 2018

Engine	Alternator	Generator	Model
Cummins QSK19-G4	Leroy-Somer LSA 49.3 S4	FB650-C / Open	FC650-C / Silent

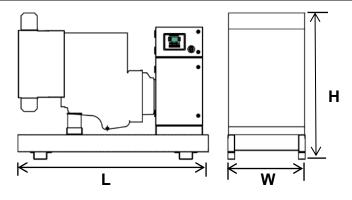
50Hz/1500rpm	3-Phase	Power Factor	Emissions			
30H2/1300IpHI	3-Filase	Factor Cos $\Phi = 0.8$	Stage Ⅲ A / EPA Tier 2			

RATINGS	Prime F	ower	Standby	y Power	Rated Current	Fuel Consumption @100% Load		
	(PR	P)	(ES	SP)	Amps			
Voltage (V)	kWe	kVA	kWe	kVA	(A)	L/h		
380/220	520	650	570	713	987.6	145.0		
400/230	520	650	570	713	938.2	145.0		
415/240	520	650	570	713	904.3	145.0		



Key Features:

- High efficient water cooled diesel engine.
- Single bearing with brushless alternators (Class H, with AVR).
- Radiator with pressure cap and drain point.
- Fully guarded engine-driven fan.
- Fully welded steel skid base with lifting holes and fork lift legs.
- Integral fuel tank with filler cap and gauge (≤650kVA).
- Heavy duty rubber anti-vibration mountings.
- 12V or 24V maintenance free starter battery and connecting cables.
- Separate engine-driven battery charging alternator.
- Spin on oil and fuel filters and dry type air filter element.
- Industrial silencer (15dBA reduction) supplied loose.
- Auto start control system with LCD show.
- Battery charger provided.
- Main line 3P circuit breaker.
- Rigorous factory test wiring with IEC standard.
- Operation & Maintenance manual & Wiring diagrams.
- Wide range of optional extra features available.



Overall Dimensions	& Weights - Open Se	t
Length (L)-mm:	3800	
Width (W)-mm:	1700	
Height (H)-mm:	2200	
Dry Weight-kg:	4600	

Ratings: All three phase generator sets are rated at 0.8 power factor. All single-phase generator sets are rated at 0.8 or 1.0 power factor. Prime Power: Available continuously at variable load in lieu of commercially purchased power for an unlimited number of hours per year accordance with ISO8528-1, and an overload of 10% permitted for one hour in every twelve hours of operation in accordance with ISO 3046-1. Standby Power: Emergency Standby Power in variable load applications in accordance with ISO8528-1 in the event of a utility power failure. No overload available for this service as relevant alternators are peak continuous rated at 27 °C. TIDE Power reserves the right to change the design or specifications without notice and without any obligation or liability.

Engine			Cu	mmins QSK19-G4					
		Units	Prime	Standby					
	Frequency	Hz	50						
	Engine Speed	r/min	1500						
	Cylinders / Type		6 cyl / In-line / 4-stroke						
	Aspiration		Turbocharged and Charge Air Cooled						
	Governor Type		ECM						
General Performance	Bore / Stroke	mm	159/159						
Penomiance	Displacement	Litres	18.9						
	Compression Ratio		15.0:1						
	Piston Speed	m/s	7.9						
	Brake Mean Effective Pressure	kPa	2441	2689					
	Engine Power	kWm	574	634					
	Fuel Consumption at 110% Prime Power	Litres/hour	161						
	Fuel Consumption at 100% Prime Power	Litres/hour	145						
Fuel System	Fuel Consumption at 75% Prime Power	Litres/hour	111						
Fuel System	Fuel Consumption at 50% Prime Power	Litres/hour	79						
Fuel System F F F F F S S Air System F M P F F F F F F F F F F F F F F F F F	Fuel Consumption at 25% Prime Power	Litres/hour	41						
	Standard Fuel Tank Capacity	Hours / Litres	8 / 1160						
	Maximum Intake Air Restriction with Heavy Duty	Air Cleaner							
Air System	- With Clean Filter Element	kPa	3.7						
All System	Fuel Consumption at 75% Prime Power Fuel Consumption at 50% Prime Power Fuel Consumption at 25% Prime Power Standard Fuel Tank Capacity Maximum Intake Air Restriction with Heavy D - With Clean Filter Element - With Dirty Filter Element Intake Air Flow Maximum Back Pressure Exhaust Outlet Size Exhaust Gas Flow Exhaust Gas Temperature	kPa	6.2						
	Intake Air Flow	Litres/s	806	876					
	Maximum Back Pressure	kPa	5.1						
Exhaust	Exhaust Outlet Size	mm	N/A						
System	Exhaust Gas Flow	Litres/sec.	2023	2206					
	Exhaust Gas Temperature	°C	512	516					
	Total Oil System Capacity	Litres	84.4						
Oil System	Oil Pan Capacity - Low	Litres	64.4						
On System	Oil Pan Capacity - High	Litres	71.9						
	Maximum Oil Temperature	°C	121						
Caalina	Coolant Capacity - Engine Only	Litres	41.6						
Cooling System	Standard Thermostat (Modulating) Range	°C	83-95						
Gystem	Maximum Allowable Top Tank Temperature	°C	100	104					
Electric	Electrical System Voltage	V	24						
System	Battery		Maintenance-	-free					
Cystern	Connecting Cables		Auailable						
Encres	Radiated Heat to Ambient	kW	59	65					
Energy Balance	Heat Rejection to Jacket Coolant	kW	222	234					
Daidilloo	Heat Rejection to Exhaust	kW	434	479					

Alternator			50Hz/1500rpm				
		Units					
	Manufacture / Brand		Leroy-Somer				
	Model		LSA 49.3 S4				
	Coupling / No. of Bearings	Direct / Single Bearing					
	Phase / Poles	3-Phase / 4-Pole					
	Power Factor	$Cos \Phi = 0.8$					
General Data	AVR Regulation	Yes					
General Data	Voltage Regulation		± 0,5 %				
	Insulation Class		Н				
	Drip Proof		IP23				
	Excitation		AREP				
	Altitude	m	≤1000				
	Overspeed	min ⁻¹	2250				

Controller Model / Com An	EC 2.0 /	EC 3.0 /	EC 4.0 /	EC 5.0 /
Controller Model / ComAp	Nano Plus	AMF20	AMF25	IG-NT
Controller Photos	Trick Name" man	Intellitie of 10	Intellite® All 25 Conta	InteliGen To the second
Standard Supply	×	×	•	0
Viewable Parameters				
Phase Voltage	×	3	3	3
Current	Instrumentation	•	•	•
Frequency	•	•	•	•
Active Power	×	•	•	•
Reactive Power	×	•	•	•
Apparent Power	×	•	•	•
Power Factor	×	•	•	•
Electric Energy Metering	X	•	•	•
Generator Protection				
Abnormal Voltage	•	•	•	•
Over-current Warning	×	•	•	•
Over current Protection	•	•	•	•
Over Frequency Protection	•	•	•	•
Short Circuit Protection	MCCB / ●	MCCB / ●	MCCB / ●	MCCB / ●
Engine Figure				
Oil Pressure	•	•	•	•
Water Temperature	•	•	•	•
Fuel Meter / Fuel Sensor	●/○	●/○	●/0	●/○
Speed	•	•	•	•
Battery Voltage	•	•	•	•
Elapsed Time	•	•	•	•
Engine Protection				
Low Oil Pressure Warning	V	•		•
Low Oil Pressure Protection	×	•	•	
High Temperature Warning	×	•	•	
High Temperature Protection	•		•	
Overspeed Warning	×	•	•	
Overspeed Protection	×	•	•	•
Alternator Charger	•	•	•	•
Functions				
Remote Start	•	•	•	•
AMF (Auto Main Failure)	•	•	•	•
Programmable Intput	•	•	•	•
Programmable Output	•	•	•	•
Expand Module	×	0	0	0
Communication Function	×	0	0	●/ RS232 / 485
Communication Port	USB	0	0	RS232 / 485
CAN	•	×	•	•
Service Indicate	×	×	•	•
Fault History	•	•	•	•
Gen-Gen Synchronising	×	×	×	•
Gen-Mains Synchronising	×	×	×	•

O Available as Optional

Tide Power Technology Co., Ltd.

Remark:

Standard Supply

x Not Available

Enclosure / Canopy

"Ensure a quieter life with our sound attenuation system."

Features:

Extremely Rugged & Highly Corrosion Resistant Construction

- Body made from 2.0mm sheet steel components with powder coating
- Built-in fuel tank integrated into the skid-mount base for your option.
- Excellent design and craftmanship
- Compact structure and longer service life
- Residential silcencer to make sure the sound level and installed on top.
- Zinc alloy with black powder coated locks and hinges and proven to withstand corrosive conditions.

3. Tide Power

Easy Commissioning and Maintenance

- Separate & Standing control room at end side, easy reachable electrical power connections to the inside busbar.
- Side doors allowing 180° opening rotation .
- Radiator fill access through cover in canopy roof.
- Lube oil drain and radiator drain.
- Manual lube oil pump for your option.

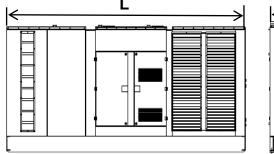
Security and Safety

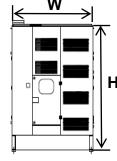
- Earth leakage protection.
- 60mm non-inflammable sponge inside.
- Control panel viewing window in a lockable access door.
- Emergency stop button mounted on canopy exterior.
- Fuel fill and battery can only be reached via lockable access doors.
- Exhaust piping enclosed by aluminum silicate cotton for operator safety
- Efficient management of cooling air to avoid high water temperature, reliable operation under harshest conditions.



Transportability

- Lifting points on top to move genset easily.
- Fork lift legs provided and easy to loose to fix the genset.





Overall Dimensions & Weight & Noice												
Dimensions Weight Noice Level Base Tank @100% Load												
(LxWxH)mm	kg	dB(A) at 7m	Hours	Litres								
5400x1900x2250	6800	≤85	8	1160								

Tide Power offers not only a changeover switch but also an integrated mains detection and switch system for your 24 Hour Power Protection. The system enables automatic start-up and operation of the generating set in the event of a mains power failure, overvoltage or loss of a mains automatic re-transfer once it come back.

System Advantages

- Automatically transfer and re-transfer load from main power to gen-power without operator intervention.operation (Both automatic and manual).
- ATS Controller (AMF function), seamless integration with AMF25
- Available from 32 4000A, better protection for 4 pole switch.
- Available in standard, bypass isolation and service-entrance configurations.
- Configurable in open, closed and programmed transition operating modes.
- Designed to interface seamlessly with TIDE POWER generators and switchgear.
- Drip proof IP42 enclosure.
- Easy installation: wall-mounted & floor standing
- Comes fully loaded with the technology to do the job.

50/60 Hz, 32-4000 Amps

Rated Current	Amps	32	63	80	100	125	160	200	250	300	315	400	630	800	1000	1250	1600	2000	2500	3200	4000A
	Chinese	×	Α	×	Α	×	В	×	С	×	×	С	С	D	D	D	D	E	E	E	×
Breaker Type	ABB	В	В	×	В	В	В	В	В	×	С	С	D	D	D	D	D	E	E	×	×
	Socomec	×	В	В	В	В	В	×	В	×	×	С	D	D	D	D	Е	Е	Е	Е	Е

Dimensions: mm

A: 400×200×500

Genset:

B: 500×300×650

C: 600×400×1200

D: 800×600×1400

E: 1000×800×1600

Optionals (All depends)

Materials & Miscellaneous

- Ÿ Marine class painting and other special painting
- Ÿ Standard accoustic enclosure genset
- Ÿ Extended warranty
- Ÿ Extended factory test
- Ÿ Additional sensors
- Ÿ Off road trailer type
- Ÿ Standard ATS
- Ÿ Mounted fire extinguisher
- Ÿ Additional vibration isolation
- Ÿ Wooden case packaging
- Ÿ Tide Power tool kit
- Ÿ Additional operation manual
- Ÿ Nylon canvas wrapped packaging
- Iron shelf for double stack shipping
- Ÿ Water jacket heater
- Additional CE features selection.

Custom-Made solutions

Genset:

Materials & Miscellaneous

- Ön road trailer (EU) type
- Ÿ Rental type genset
- Ÿ Mining type genset
- Ÿ Marine type genset
- Ÿ High temp. Radiator for silenttype genset
- Ÿ EPA series gensets



Optionals (All depends)

Custom-Made solutions

Diesel Engine/ Baseframe Mounted Accessories:

Cooling System

Ÿ Engine heat guards

- Ÿ Low coolant level alarm & shutdown (Depends on engine series)
- Ÿ High temp. & Anti-erosion radiator upgrade for open type genset
- Ÿ 50% antifreeze @-36°C

Cooling System

Ÿ Anti-erosion radiator for silent type genset

Diesel Engine/ Baseframe Mounted Accessories:

- Ÿ Remote radiator with heat exchanger
- Ÿ Remote cooling tower with heat exchanger

Filters

- Ÿ Extra air filters for time-maintenance
- Double heavy duty air filters
- Ÿ Extra fuel filters for time-maintenance
- Ÿ Extra oil filters for time-maintenance

Filters

- Mounted heavy duty air filter

Exhaust

- Ÿ Residential silencer for open type genset
- Ÿ Stainless steel silencer and kits
- Heat protection guard

Exhaust

Ÿ Mounted heavy duty air filter

Fuel & Oil

- Ÿ Separated / External fuel tank
- Ÿ Water fuel separator
- Ÿ 3 way fuel valve
- Ÿ Manual bypass valve
- Ÿ Lub oil make up tank
- Ľub oil drain pump
- Ÿ Fuel level sensor
- Ÿ Fuel cooler
- \ddot{Y} Automatic remote fuel supply with fuel level switch
 - & low fuel level alarmshutdown.
- Coolant heater 220/240V
- Ÿ Lub-oil heater for severe cold weather

Fuel & Oil

- Bulk base fuel tank
- Bunded base fuel tank

Starting & Charging

- Ÿ Bulk starting battery -17°C below
- Ÿ Battery removal switch
- Ÿ Battery heater

Starting & Charging

Ÿ None

Control System & Power Termination:

•

Control System & Breakers Ÿ Different functional modules with

- Tide Easycon refer to other table
- Ÿ Mounted audible and visable Ilighting
- Ÿ Control panel cover (80kva or below)
- Ÿ Motorized circuit breaker 3 Poles
- Ÿ Motorized circuit breaker 4 Poles
- Ÿ ACB 3 Poles
- Ÿ MCCB 4 poles
- Ÿ Different breaker brands, like ABB etc
- Ÿ Leakage protection switch

Control System & Power Termination:

Control System & Breakers

- $\ddot{\mathbf{V}}$ arious standard sockets mounted outside the enclosure

Optionals (All depends)

Custom-Made solutions

Brushless Alternator:

Brushless Alternator:

- Ÿ 12 Lead stator (change voltage depends)
- Miterchangeable S.A.E flanges and drive discs
- Ÿ Convenient filters on air inlets and outlets
- Ÿ Coastal type [] Alternator painting color P.M.G or auxiliary
- Ÿ AREP for Leroy-Somer only
- Ÿ Shunt trip
- Ÿ Exterior potentiometer
- Ÿ Auxiliary contacts and double bearing
- Änti-condensation heater
- Ÿ Stator thermal protection
- Ÿ Quadrature droop kits

- Ÿemperature rise class F Marine type alternator № upgrade MV

Enclosure & Canopy:

Weather protective & Sound proof

- ŸR series
- NSO 20ft containerized
- Ÿ ISO 40ft containerized
- Stainless steel locks and hinges

- Weather protective & Sound proof
- Super silent enclosure

Enclosure & Canopy:

- Ÿ Weather proof enclosure
- Flat sponge sound absorber enclosure
- Prorous sheet with rockwool sound absorber enclosure

Please refer to Tide Power sales department for full details of the above options.

Warranty

Tide Power distributor, dealer, or authorized representative performs startup within 6 months of the date of shipment from the factory, warranty coverage will begin on the startup date (Register the startup date to Tide with in 6 month is essential and can be enforced). This warranty does not apply to malfunctions caused by damages, unreasonable use, misuse, repair or service by unauthorized persons, or normal wear and tear.

Warranty Coverage

Generators used to commercial utility source: One (1) year or 1000 hours (whichever occurs first) from date of shipment from the factory or registered startup date.